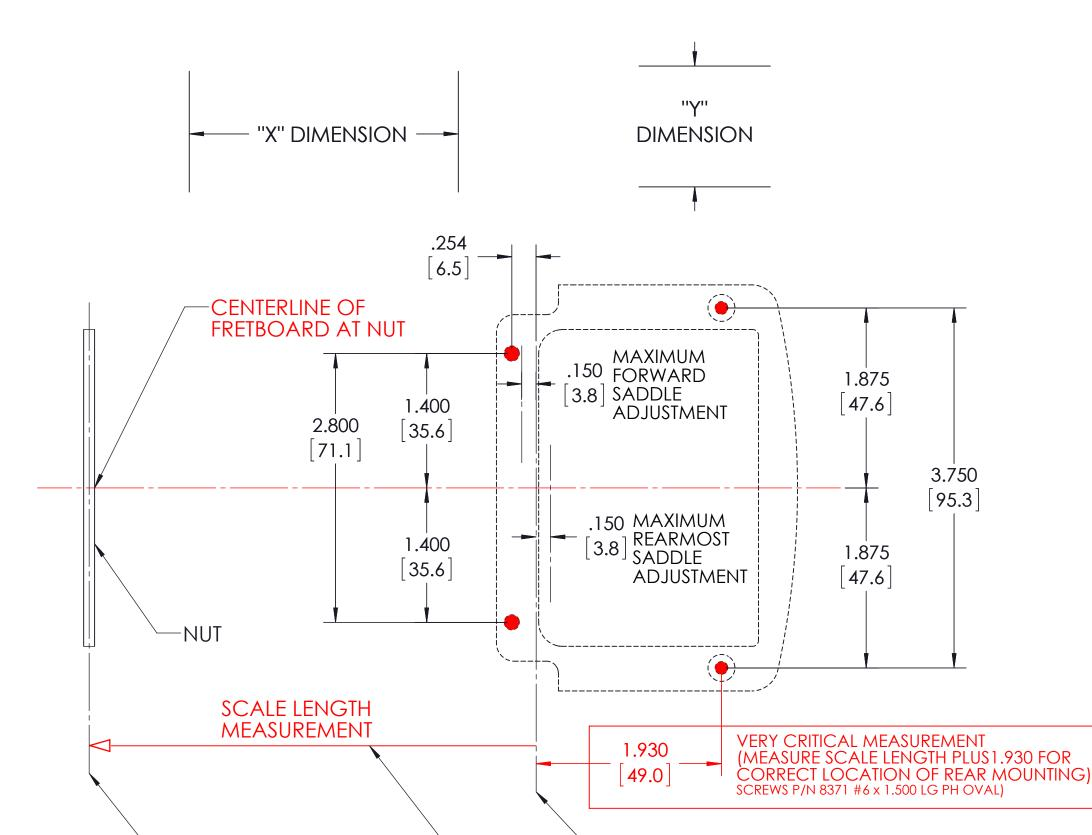
INSTALLATION INSTRUCTIONS

FOR TREMOLO BRIDGES 2317, 2318, 2327, 2328 7 & 8 STRING SERIES



X : LOCATION OF (2) FRONT MOUNTING HOLES (USE CENTERLINE OF FRETBOARD). SCALE LENGTH MEASUREMENT FOR CORRECT INTONATION IS FROM CRITICAL CONTACT POINT (CCP) AT NUT AND TO THE CENTER OF SADDLE TRAVEL (CST).

Y : LOCATION OF (2) REAR MOUNTING HOLES (USE CENTERLINE OF FRETBOARD) ALIGNMENT LEFT & RIGHT FOR CORRECT STRING LOCATION ON FRETBOARD. (NOTE: L-R SADDLE ADJUSTMENTS ON BRIDGE).



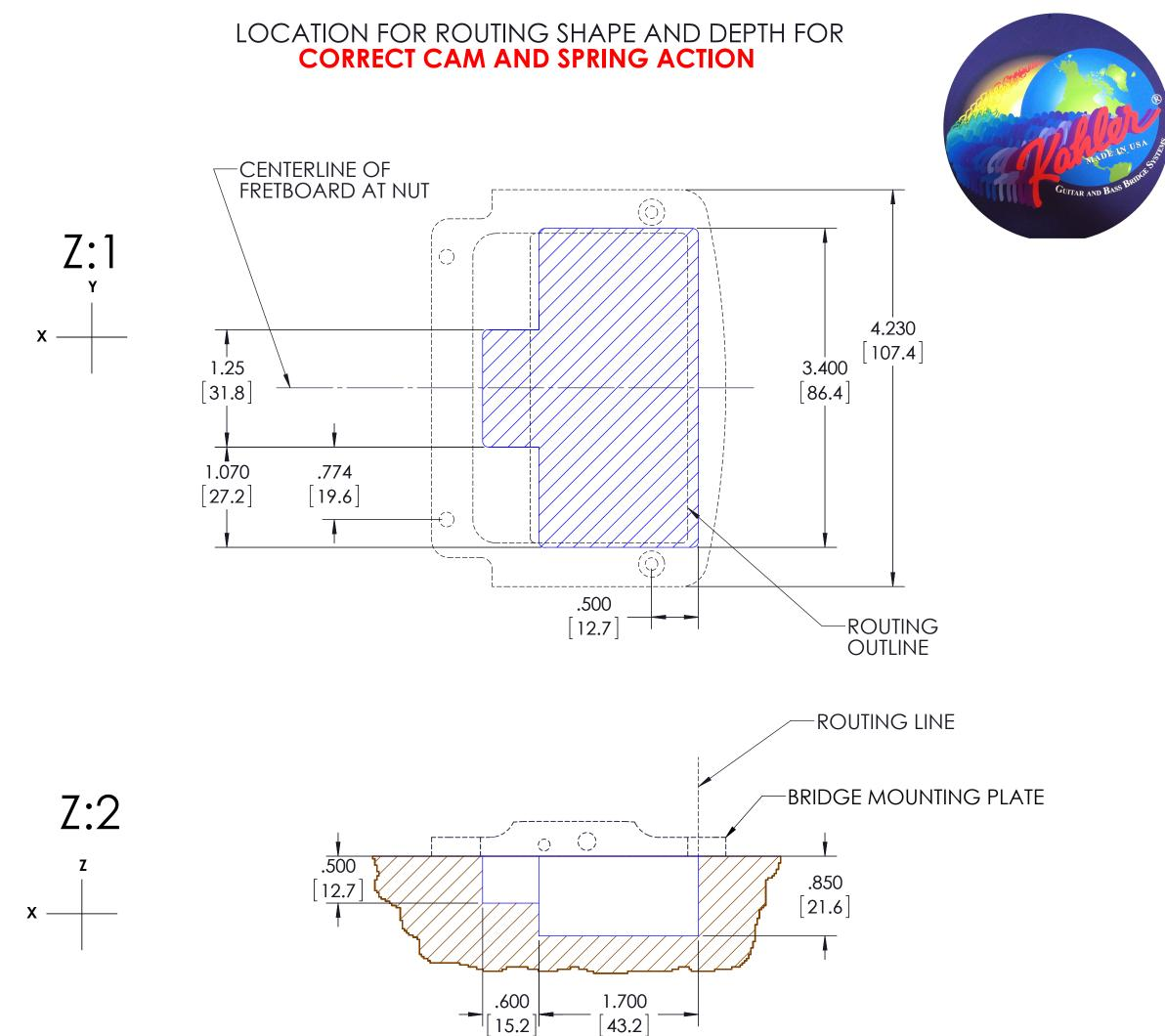
CRITICAL CONTACT POINT AT NUT (CCP)

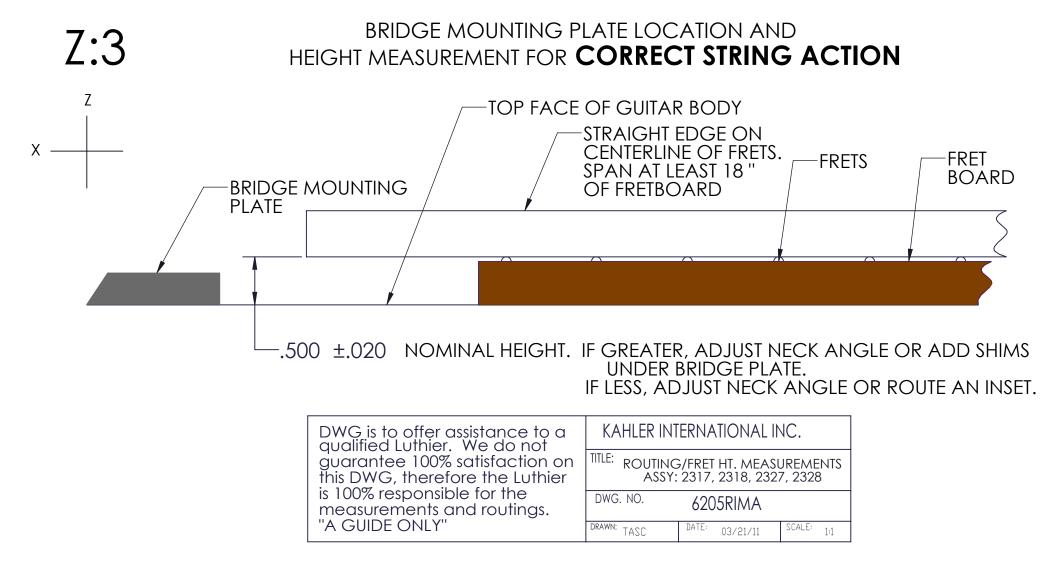
-CRITICAL CONTACT POINT AT SADDLE (CCP) AT CENTER OF SADDLE TRAVEL (CST)

-SCALE LENGTHS ARE VARIABLE LUTHIER 100% RESPONSIBLE

DWG is to offer assistance to a qualified Luthier. We do not guarantee 100% satisfaction on this DWG, therefore the Luthier is 100% responsible for the measurements and routings.	KAHLER INTERNATIONAL INC.
	TITLE: LOCATION MEASUREMENTS ASSY: 2300, 4300, 7300
	dwg. no. 6205RIMA
	DRAWN: TASC DATE: 05/23/12 SCALE: 1:1

KAHLER INTERNATIONAL, INC. Gateway Business Park, 1836 Ord Way, Oceanside, CA 92056 USA Tel: (760)643-0000 Fax: (760)643-0074 <u>www.kahlerparts.com</u> info@kahlerusa.com





KAHLER INTERNATIONAL, INC. Gateway Business Park, 1836 Ord Way, Oceanside, CA 92056 USA Tel: (760)643-0000 Fax: (760)643-0074 www.kahlerparts.com info@kahlerusa.com